

PRODUCT INFORMATION

OX40 **Target**

TNFRSF4;OX40;CD134;OX40L **Synonyms**

receptor;ACT35;TXGP1L

Recombinant human OX40 protein with C-**Description**

terminal human Fc and 6×His tag

Delivery In Stock P43489 **Uniprot ID Expression Host HEK293**

Tag C-Human Fc and 6×His Tag

Molecular OX40(Leu29-Ala214) hFc(Glu99-Ala330) 6×His

Molecular Weight

Characterization tag

> The protein has a predicted molecular mass of 47.2 kDa after removal of the signal peptide. The purity of the protein is greater than 95% as

determined by SDS-PAGE and Coomassie blue **Purity**

staining.

Lyophilized from sterile PBS, pH 7.4. Normally 5 % Formulation & - 8% trehalose is added as protectants before Reconstitution lyophilization. Please see Certificate of Analysis

for specific instructions of reconstitution. Store at -20°C to -80°C for 12 months in lyophilized form. After reconstitution, if not

intended for use within a month, aliquot and store Storage & Shipping at -80°C (Avoid repeated freezing and thawing).

Lyophilized proteins are shipped at ambient

temperature.

The protein encoded by this gene is a member of the TNF-receptor superfamily. This receptor has been shown to activate NF-kappaB through its interaction with adaptor proteins TRAF2 and TRAF5. Knockout studies in mice suggested that

Background

this receptor promotes the expression of apoptosis inhibitors BCL2 and BCL2IL1/BCL2-XL, and thus suppresses apoptosis. The knockout studies also suggested the roles of this receptor in CD4 T cell response, as well as in T cell-dependent B cell proliferation and differentiation.

Usage Research use only Conjugate Unconjugated










Figure 1. Human OX40 Protein, hFc-His Tag on SDS-PAGE under reducing condition.

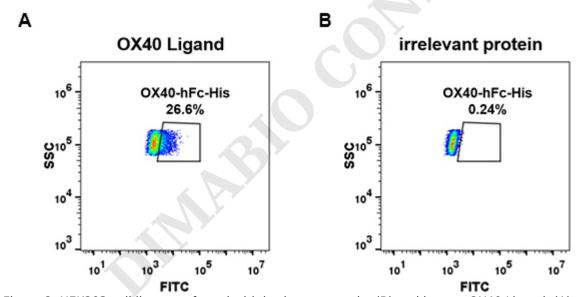


Figure 2. HEK293 cell line transfected with irrelevant protein (B) and human OX40 Ligand (A) were surface stained with Human OX40, hFc-His tagged protein (PME100022) 1 μ g/ml followed by Alexa 488-conjugated anti-human IgG secondary antibody.

Email: info@dimabio.com Website: www.dimabio.com





Human OX40, hFc-His tagged protein ELISA

0.1 μg of Human OX40, hFc-His tagged protein per well

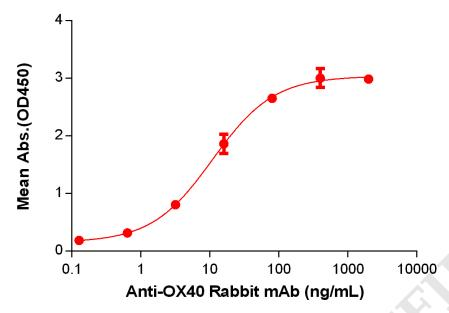


Figure 3. ELISA plate pre-coated by 1 μ g/mL (100 μ L/well) Human OX40 Protein, hFc-His Tag (PME100022) can bind Anti-OX40 Rabbit mAb in a linear range of 3.2-80 ng/mL.

Email: info@dimabio.com Website: www.dimabio.com

