

## **PRODUCT INFORMATION**

**Target** CD73

**Synonyms** CALJA;CD73;E5NT;eN;eNT;NT;NT5;NTE Recombinant Human CD73 Protein with C-**Description** 

terminal human Fc tag

**Delivery** In Stock **Uniprot ID** P21589 **Expression Host HEK293** 

Tag C-Human Fc Tag

Molecular

CD73(Trp27-Ser549) hFc(Glu99-Ala330) Characterization

The protein has a predicted molecular mass of **Molecular Weight** 

84.1 kDa after removal of the signal peptide. The apparent molecular mass of CD73-hFc is

approximately 55-100 kDa due to glycosylation. The purity of the protein is greater than 95% as determined by SDS-PAGE and Coomassie blue

Purity

staining.

Lyophilized from sterile PBS, pH 7.4. Normally 5 % - 8% trehalose is added as protectants before lyophilization. Please see Certificate of Analysis Formulation & Reconstitution

for specific instructions of reconstitution. Store at -20°C to -80°C for 12 months in lyophilized form. After reconstitution, if not intended for use within a month, aliquot and store

Storage & Shipping at -80°C (Avoid repeated freezing and thawing). Lyophilized proteins are shipped at ambient

temperature.

The protein encoded by this gene is a plasma membrane protein that catalyzes the conversion of extracellular nucleotides to membranepermeable nucleosides. The encoded protein is used as a determinant of lymphocyte

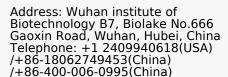
**Background** differentiation. Defects in this gene can lead to the calcification of joints and arteries. Two transcript variants encoding different isoforms have been found for this gene. [provided by

RefSeq, Mar 2011]

Usage Research use only

Conjugate Unconjugated

> Email: info@dimabio.com Website: www.dimabio.com










Figure 1. Human CD73 Protein, hFc Tag on SDS-PAGE under reducing condition.

## Human CD73, hFc Tagged protein ELISA

0.2 μg of Human CD73, hFc tagged protein per well

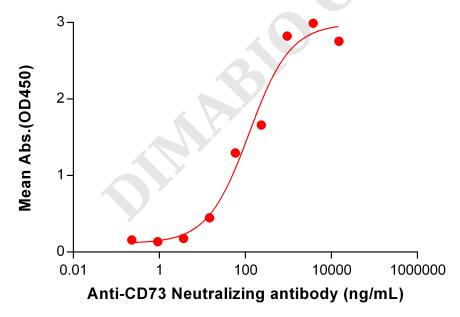


Figure 2. ELISA plate pre-coated by 2  $\mu$ g/mL (100  $\mu$ L/well) Human CD73 Protein, hFc Tag (PME100829) can bind Anti-CD73 Neutralizing antibody (BME100129) in a linear range of 3.66–937.50 ng/mL.

Email: info@dimabio.com Website: www.dimabio.com





## Human CD73, hFc Tagged protein ELISA

0.2 μg of Human CD73, hFc tagged protein per well

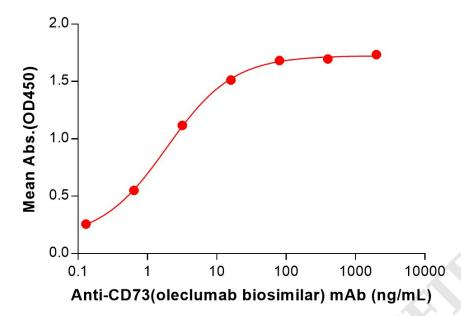


Figure 3. ELISA plate pre-coated by 2  $\mu$ g/mL (100  $\mu$ L/well) Human CD73 Protein, hFc Tag (PME100829) can bind Anti-CD73(oleclumab biosimilar) mAb (BME100217) in a linear range of 0.13-16 ng/mL.

Email: info@dimabio.com Website: www.dimabio.com

